# Modeling and Implementing Software Architecture with Acme and ArchJava

Marwan Abi-Antoun Jonathan Aldrich David Garlan Bradley Schmerl

Nagi Nahas Tony Tseng

Institute for Software Research International, Carnegie Mellon University, Pittsburgh, PA 15213 USA mabianto+@cs.cmu.edu aldrich+@cs.cmu.edu garlan+@cs.cmu.edu schmerl+@cs.cmu.edu nnahas@acm.org ttt@alumni.carnegiemellon.edu

## ABSTRACT

We demonstrate a tool to incrementally synchronize an Acme architectural model described in the Acme Architectural Description Language (ADL) with an implementation in ArchJava, an extension of the Java programming language that includes explicit architectural modeling constructs.

### **Categories and Subject Descriptors**

D.2.11 [Software Architecture]: Languages

## **General Terms**

Documentation, Design, Languages, Verification.

#### 1. Introduction

The software architecture of a system defines its high-level organization as a collection of interacting components, connectors, and constraints on interaction, along with their additional properties defining the expected behavior. Over the past decade, numerous architecture description languages (ADLs) have been developed and applied to real-world systems. A crucial link is still missing, namely, ensuring that a software system is implemented according to its architecture into code as well as maintain consistency between architecture and implementation.

## 2. Acme and AcmeStudio

We use Acme as an example of a mature general purpose architecture description language. Acme supports extensible styles for different domains, and extensible properties and analyses. AcmeStudio [2] is a domain-neutral architecture modeling environment for Acme, implemented as an Eclipse plug-in.

## 3. ArchJava

We have recently developed ArchJava [1], an extension to Java that enforces architectural structure within source code: developers can specify components, connectors, port constructs, and relate object instances, while completing the implementation using the Java programming language. However, ArchJava does not enforce other important architectural properties such as system behavior or architectural style.

Copyright is held by the author/owner(s). ICSE'05, May 15–21, 2005, St. Louis, Missouri, USA. ACM 1-58113-963-2/05/0005.

#### 4. Integration between Acme and ArchJava

We have developed additional Eclipse plug-ins with several capabilities to achieve better integration between the two models.

An architect can model an architecture using AcmeStudio, having access to AcmeStudio's analyses to verify desired architectural properties. The architect can then generate ArchJava starter code using the refinement plug-in. As developers complete the implementation to provide the functionality of the system, ArchJava's checks help ensure that the implementation conforms to the architect's design. Furthermore, any changes made by the engineers are at least reflected in the ArchJava architecture.

If an existing ArchJava implementation does not have its architecture specified using an architectural description language, or if the documented architecture is severely out of date, we can import an Acme architecture from an existing ArchJava implementation. This makes it easier to get an overall view of the architecture, navigate between different levels of architectural modeling, and re-run the Acme architectural analyses to incorporate new insights and requirements into the architecture.

We also provide the capability to incrementally synchronize an Acme architecture and an ArchJava implementation, by pushing changes to Acme and/or to ArchJava, to keep architecture and implementation consistent during software evolution.

We build an intermediate representation of the Acme model and the ArchJava model that includes architectural types and instances. We then detect structural differences (Figure 2) between subsets of the two intermediate representations using our implementation of a tree-to-tree correction algorithm for unordered labeled trees based on [3]. The selection of the subset is under user control: if the Acme model does not specify some information that exists in ArchJava (such as method signatures), this information can be excluded from the comparison to avoid false positives. The structural comparison finds matches, and classifies the differences as inserts, deletes, and renames. The tool then generates an edit script to make one representation more consistent with the other. The user can specify additional



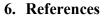
Figure 1: An Acme model for the pipe-and-filter *CaPiTaLiZe* system; the *capitalize* component converts characters it receives from the *source* component alternatively to upper or lower case before passing them on to the *sink* component.

information that cannot be automatically retrieved from ArchJava, such as Acme types for the Acme elements to be created. We currently only support applying the edit script to the Acme model (Figure 3); we are still working on nicely laying out the generated Acme elements, and changing the ArchJava infrastructure to support making incremental changes to an existing ArchJava implementation.

We have validated this tool on additional examples and variations. When we compared the same ArchJava implementation used above with an Acme model where the capitalize component was replaced with its representation, the tool correctly detected most of the matching components. When we compared our earliest ArchJava implementation of the CaPiTaLiZe system to the current Acme model, the tool correctly detected a large number of differences, consisting of many renames (all component and port names) and an additional buffer component in ArchJava: it correctly matched most of the renames, except for the ArchJava components split, upper and lower: the ArchJava split was implemented with one output port, making it structurally undistinguishable from the ArchJava upper and lower components (the Acme split component has two output ports). Indeed, the tool detected a subtle architectural mismatch. The user can cancel the synchronization, correct the mismatch (e.g., modify the ArchJava split component to have two output ports), and resume the synchronization. We are also working on enabling the user to override the automatically detected differences (e.g., canceling delete edits) without leaving the synchronization tool.

## 5. Acknowledgments

This work is supported by a 2004 IBM Eclipse Innovation Grant and NSF grant CCR-0204047.



- Aldrich, J., Chambers, C., and Notkin, D. ArchJava: Connecting Software Architecture to Implementation. *Proc. International Conference on Software Engineering*, Orlando, Florida, May 2002. http://www.archjava.org/
- [2] Schmerl, B. and Garlan, D. AcmeStudio: Supporting Style-Centered Architecture Development. *Proc. International Conference on Software Engineering*, Edinburgh, Scotland, May 2004.
- [3] Torsello, A., Hidovic, D., and Pelillo, M. Polynomial-Time Metrics for Attributed Trees. CS-2003-19, Dipartimento di Informatica, Università Ca' Foscari di Venezia, 2003.

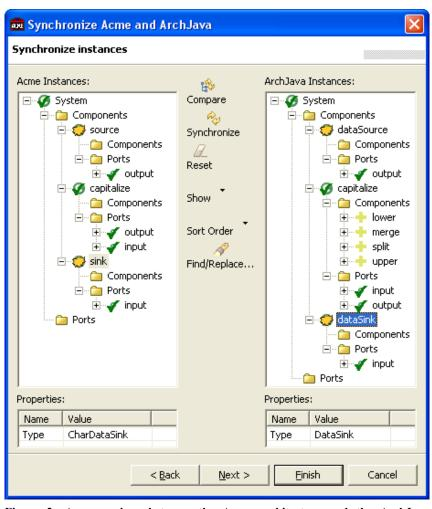


Figure 2: A comparison between the Acme architecture and the ArchJava implementation reveals an entirely missing sub-architecture for Acme component *capitalize* (components *lower, merge, split,* and *upper* have been added to ArchJava) and ArchJava components *dataSource* and *dataSink* match Acme components *source* and *sink* respectively (matching elements are highlighted).

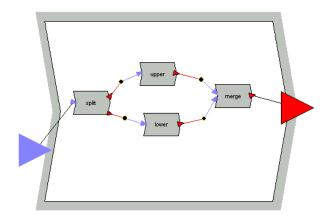


Figure 3: Applying the edit script renames the Acme components *source* and *sink* (not shown) and creates an Acme representation (shown above) for the *capitalize* component with the additional components, ports, connectors, roles, attachments, and bindings. The layout was manually adjusted.